



CO<sub>2</sub> Incubators

165 L









\*Standard for Model No. including UV

## Optimising cell culture outcomes and reproducibility

InCu-saFe  $\rm CO_2$  Incubators provide precise control of  $\rm CO_2$  concentration and accurate, uniform, and highly responsive temperature control within the chamber. During cell culturing, the inCu-saFe germicidal interior and optional SafeCell UV lamp continuously prevent contamination.

# Precise & Regulated Environment


InCu-saFe and SafeCell UV both function to prevent contamination. Direct Heat System and melamine foam insulation ensure optimal temperature distribution throughout the chamber while the Dual IR sensor controls the CO<sub>2</sub> level.

### Dual Heat Sterilisation

Dual heat sterilisation utilises the incubator's two heaters during the 180°C sterilisation process, which takes 11 hours. Because there is no effect on temperature inside stacked incubators due to low heat dissipation, cell culturing can continue uninterrupted.

# Improved Use & Maintenance

A colour LCD touchscreen panel allows full control, even with gloved hands. Transfer of data is easy via a USB port. The easy-to-clean incubator interior features fully rounded corners and integrated shelf supports.



#### Optimum cell growth

Optimal results and reproducibility make these incubators ideal for tissue research, genomic expression, antibody production and transfection and transduction procedures.



#### **Efficient workflows**

No need to remove inner parts or recalibrate after sterilisation, therefore laboratory processes are more efficient with less incubator downtime.



### **Intuitive Usability**

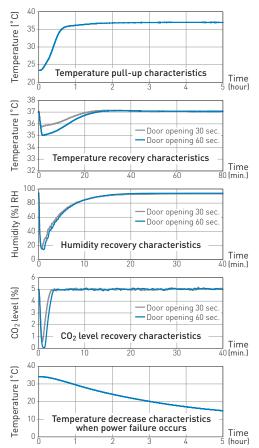
Easy control and visibility of the internal conditions such as CO<sub>2</sub> level and temperature.

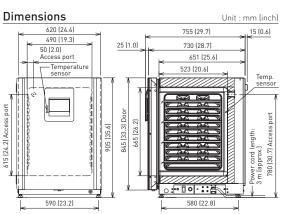
 $\textbf{Dual IR CO}_2$  Sensor The incubator's PID controlled Dual IR Sensor enables ultra-fast  $\text{CO}_2$  recovery without overshoot even following multiple door-openings.

Active Background Decontamination The inCu-saFe copper-enriched stainless steel alloy interior offers the germicidal properties of copper as well as the corrosion resistance of stainless steel. The optional, isolated, SafeCell UV lamp decontaminates circulating air and water in the humidifying pan, without harming cultured cells.

**Simultaneous use of stacked units** The melamine foam insulation limits heat dissipation during dry heat sterilisation. This means that cell culture can continue uninterrupted in incubators stacked on those actively running sterilisation.

#### Performance Data





Model Number		MCO-170AICUVDL-PA	MCO-170AICD-PK MCO-170AICUVD-PK	MCO-170AICD-PE MCO-170AICDL-PE MCO-170AICUVDL-PE
External dimensions (W x D x H) <sup>1)</sup>	mm	620 x 755 x 905		
Internal dimensions (W x D x H)	mm	490 x 523 x 665		
Volume	litres	165		
Net weight	kg	79 [MCO-170AICD] / 80 [MCO-170AICUVD/MCO-170AICUVDL]		
Performance				
Temperature control range & fluctuation	°C	AT +5 to +50, ±0.1		
Temperature uniformity <sup>2</sup>	°C	±0.25		
CO <sub>2</sub> control range & fluctuation <sup>2</sup>	%	0 to 20, ±0.15		
Humidity level & fluctuation	% RH	95, ±5		
Control				
Temperature sensor		Thermistor		
CO <sub>2</sub> sensor		Dual IR		
Display		Colour LCD touchscreen		
Construction				
Exterior material		Painted steel (rear cover not painted)		
Interior material		Stainless steel copper-enriched alloy		
Insulation material		Melamine resin foam		
Heating method		Heater jacket		
Sterilisation method <sup>3</sup>		Dry heat sterilisation, 180°C, 11 hours		
Outer door	qty	1		
Electric door lock with password	917	' Standard		
Field reversible door		Included		
Inner door		1		
Shelves		4 x Stainless steel copper-enriched alloy		
Shelf dimensions (W x D x H)	mm	4 x Stafficess steet copper-efficied attoy		
Max. load per shelf	kg	7		
Access port	qty	1		
Access port position	qty	Rear upper left		
Access port diameter	Ømm	30		
Alarms	D IIIII	(V = Visual Alarm, B = Buzzer Alarm, R = Remote Alarm)		
Power failure		(v = visual Atariii,	R	( = Remote Atarm)
Temperature deviation		V-B-R		
High temperature		V-B-R		
CO <sub>2</sub> deviation		V-D-N V-B-R		
Door open		V-B		
Door open		MCO 170AICD BE		MCO-170AICD-PF
Electrical and Noise Level		MCO-170AICUVDL-PA	MCO-170AICD-PK MCO-170AICUVD-PK	MCO-170AICDL-PE MCO-170AICUVDL-PE
Power supply	V	110-120	220	220-240
Frequency	Hz	60	60	50 / 60
Noise level 4]	dB [A]		25	
Options				
UV system set		MCO-170UVSD-PE (MCO-170AICUVD/MCO-170AICUVDL Standard equipment)		
Gas regulator		MCO-010R-PW		
Gas auto changer		MCO-21GC-PW		
STD gas auto calibration kit		MCO-SG-PW		
Tray		MCO-170ST-PW		
Half tray		MCO-25ST-PW		
Double stacking bracket 5]		MCO-170PS-PW		
Stacking plate 5)		MCO-170SB-PW		
Roller base		MCO-170RB-PW		
Optional Communication Systems				
Ethernet interface (LAN) 61		MTR-L03-PW		
Digital interface (RS232C/RS485) 6)		MTR-480-PW		
Analogue interface (4–20 mA)		MCO-420MA-PW		
	ing handle and other external projections. 2) Ambient temperature 23°C, setting 37°C, CO <sub>2</sub> 5%			

I Exterior dimensions of main cabinet only, excluding handle and other external projections. 2] Ambient temperature 23°C, setting 37°C, C0.2 5%, no load. 3] Dry heat sterilisation can be performed only for the chamber and inner attachments with standard specifications, not for any other objects. 4] Nominal value. 5] If stacking two incubators, make sure the double-stacking dedicated securing hardware and spacer are used. 4] Only for the Data acquisition system MTR-5000 user. MCO-170AICD series can only be fitted with one communications interface.

Caution: PHC Corporation guarantees this product under certain warranty conditions. However, please note that PHC Corporation shall not be responsible for any loss or damage to the contents of the product.



# Preservation (freezers, refrigerators) and Culturing (incubators) Equipment

The management of the design, development, production, sales support, and servicing of the above.

PHC Corporation, Biomedical Division

1-1-1 Sakada, Oizumi-machi, Ora-gun, Gunma 370-0596, Japan







PHC Corporation, Biomedical Division is certified for:

Environmental management system: ISO14001

DISTRIBUTED BY:

